



#### **PAUS OFFERS**

# WHAT YOU NEED IN YOUR DAILY OPERATIONS:

- Stability and durability in every situation
- Sufficient performance and power for every operation
- Agile and fast in tight spaces
- Durable and reliable in excellent quality

# A family business with a feel for what is really important

Paus means efficiency, quality and sustainability in true engineering tradition. As a family business, we develop construction machines, mining and tunnelling machines, lift technology and industrial vehicles at our home in Emsbüren, Germany.

Our goal: Your success! Paus machines will enable you to continually master even the toughest of challenges.

















#### **SWING LOADER SL 9075**

- 180° swivelling lifting gear
- 6890 kg
- 55.4 kW / 75.4 hp
- •1 m³ bucket volume



#### **TELESCOPIC WHEEL LOADER** TL 9065

- 6495 kg
- 55.4 kW / 75.4 hp
- •1 m³ bucket volume



#### **TELESCOPIC SWING LOADER TSL 9075**

- 180° swivelling lifting gear
- 7490 kg
- 55.4 kW / 75.4 hp
- •1 m³ bucket volume





40







# SWING LOADER SL 9088

- 180° swivelling lifting gear
- 7605 kg
- 85 kW / 115.6 hp
- 1.2 m³ bucket volume



# **TELESCOPIC WHEEL LOADER TL 9078**

- 6900 kg
- 85 kW / 115.6 hp
- •1 m³ bucket volume



# **TELESCOPIC SWING LOADER TSL 9088**

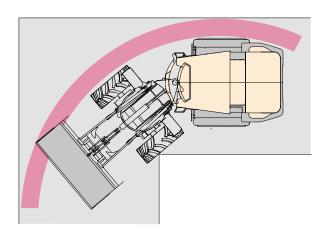
- 180° ling lifting gear
- 7650 kg
- 85 kW / 115.6 hp
- •1 m³ bucket volume

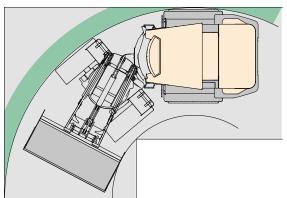
# STRAIGHTFORWARD HANDLING IN TIGHT WORKING SITUATIONS

# THESE ARE THE BENEFITS OF OUR SWING LOADERS:

- When things get tight, the articulated steering system causes the rear carriage to automatically follow the front end.

  Neither the working tool nor the rear end of the machine protrude beyond the turning circle. That makes it easier to manoeuvre in tight areas!
- With the additional swing function, it is possible to easily navigate large attachments through tight areas.









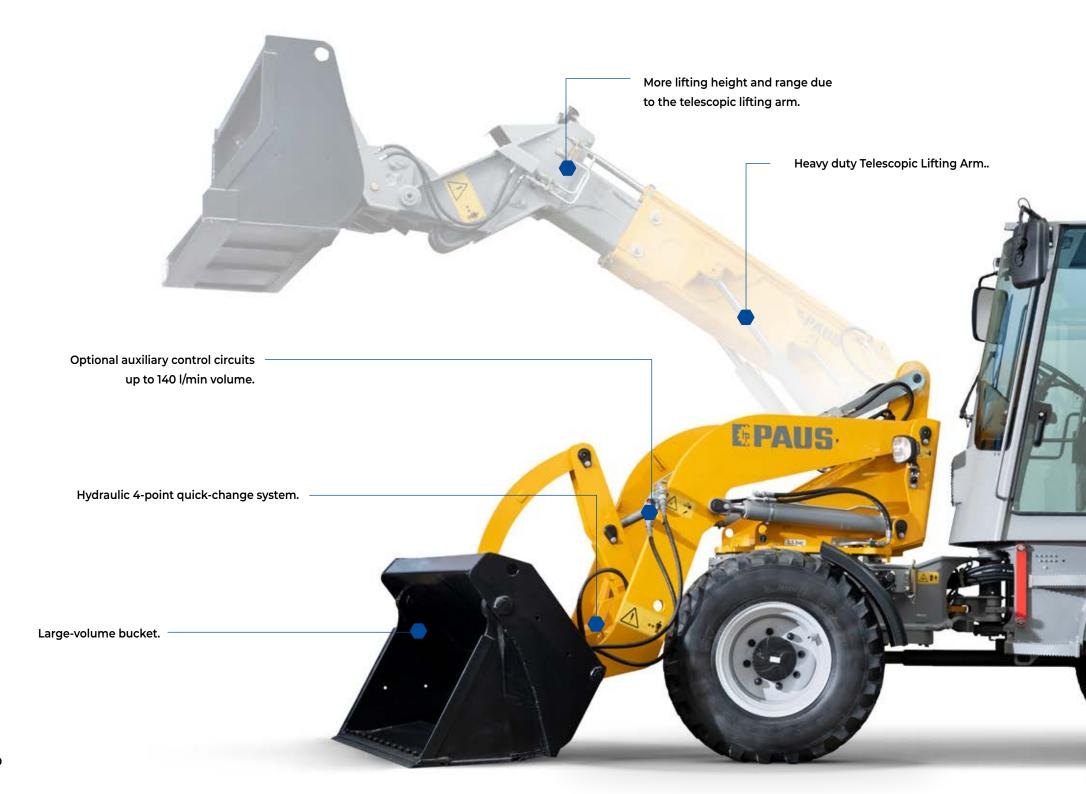




### Swing, don't steer

The facility to swing the lifting frame through 90° and to unload bulk goods to the side means:

- Faster work cycles in tight construction sites.
- By far less maneuvering compared to a standard loader.



# THE ALL-ROUNDERS FROM PAUS





LET'S TAKE A SHORT
EXCURSION INTO THE
WORLD OF MODERN PAUS
CONSTRUCTION MACHINES.











- Cab with excellent all-round view including upwards through the skylight.
- Outstanding view to the quick attach system, due to the narrowing lifting gear design on the cab side.
- Hydraulic auxiliary control circuit with pressure relief.
- Organized workplace with potentiometer for oil volume and travel speed.
- Professional engine installation with stable consoles and protective covers over rotating parts.
- 6 Optional: combined, adjustable trailer

#### **TELESCOPIC WHEEL LOADERS**

## TL 9065 / 9078

#### VERSATILE, STABLE AND WITH ENORMOUS HEIGHT

The PAUS TL series impresses in the field of high-loading bulk goods or in stacking operations.

The 50% more dumping height over comparable standard loaders simplify the loading of bulk goods of high-boarded trucks or funnels. The articulated steering allows precise handling of pallets and goods. Stationary steering allows to position the load simply, without further movement of the machine.

An extremely powerful telescopic arm system and the equipment option of an auxiliary hydraulic control circuit with a capacity of up to 140 l/min makes the PAUS TL series a true heavy load partner.

- Heavy loads up to great heights
- Perfect all-round view in all directions, including upwards
- Extremely steadfast and stable
- Loads can be precisely adjusted and positioned











SL 9075 / SL 9088







The PAUS SL series promises much faster loading cycles in tight spaces. The motto is: "Swing, don't steer!"

The SL series is masterful in the measured filling of ditches, levelling or loading bulk goods to the side without lengthy manoeuvring of the machine.

The combination of the 180° rotatable lifting gear and the articulated steering allows you to drive through narrow passages easily.

Powerful engines (up to 85 kW) and additional hydraulic control circuits with a capacity of up to 140 l/min allow high-performance attachments to be driven.

The comfortable ROPS/FOPS cab provides a fatigue-free workplace with full all-round view.

- Heavy loading with full manoeuvring capability
- Working in tight construction sites with little space for manoeuvring
- 180° swing system
- Excellent off-road capability in every situation



#### **TELESCOPIC SWING LOADERS**

## TSL 9075 / TSL 9088

#### THE ALL-ROUNDER AMONG THE SWING LOADERS

This multifunction equipment carrier masters all tasks in construction, landscaping and communal work.

Besides the standard operations with buckets and pallet forks, this machine series demonstrates its versatility in winter service, street maintenance, mulching and mowing and when working with a sweeper.

Operations with a milling machine, vibrating plate or auger make the TSL series the perfect partner for cable construction, road works and landscaping.

Need to lift a pallet over the side? No problem!

The option of a certified working platform, also available as one-man operation platform, fully complements the multifunction capability of our equipment carrier.

- Heavy-duty and high loading possible, including up to 90° to the side
- Multifunctional operation with a wide range of attachments
- One-man operation with work platform
- **●** The all-rounder in every sector











## **OPERATING DATA**

TECHNICAL DATA	SWING I	OADERS	TELESCOPIC W	HEEL LOADERS	TELESCOPIC SWING LOADERS		
	SL 9075	SL 9088	TL 9065	TL 9078	TSL 9075	TSL 9088	
Engine	Deutz	Deutz	Deutz	Deutz	Deutz	Deutz	
Туре	TD 2.9	TCD 3.6	TD 2.9	TCD 3.6	TD 2.9	TCD 3.6	
Output in kW / hp	55.4 / 75.4	85 / 115.6	55.4 / 75.4	85 / 115.6	55.4 / 75.4	85 / 115.6	
Nominal speed	2300	2000	2300	2000	2300	2000	
Emissions level	V	V	V	V	V	V	
Travel drive			egulated, hydrostatic nction freely adjuste		•		
Speed in km/h	20	20	20	20	20	20	
Optional: km/h	30	30	30	30	30	30	
Optional: km/h (gearbox)	-	40	-	40	-	40	
Frame and suspension							
Steering type			Articulated	d steering			
Steering angle			+/- 4	40°			
Rear axle pendulum			+/-	10°			
Axles			Planetary	rigid axle			
Differential lock 100%	FA+RA	RA	FA+RA	RA	FA+RA	RA	
Swing axle lock	Yes	Yes	No	No	Yes	Yes	
Standard tyres			405/70	D-R20			
Brakes							
Service brake	· Oil bath multi-disk brake acting on all 4 wheels · Additional braking function via inching and hydrostatic drive, acting on all 4 wheels · 40 km/h Version with 2-Circuit power brake						
Parking brake	<ul> <li>Electro-hydraulic spring-loaded brake acting on all 4 wheels, automatically activated when the engine is not running and, in the case of 85 kW machines, additionally when the drivers seat is not in use.</li> </ul>						
Starting aid	No	Yes	No	Yes	No	Yes	

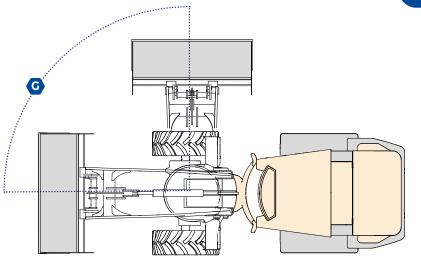


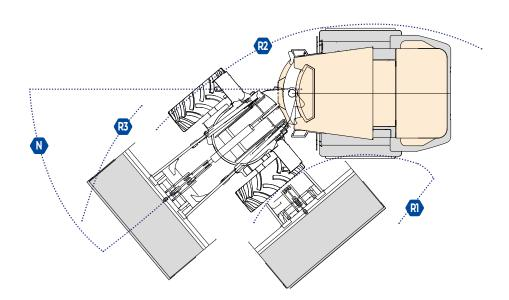
OPERATING DATA	SWING L	OADERS	RS TELESCOPIC WHEEL LOADERS TELESCOPIC SWING LO				
	SL 9075	SL 9088	TL 9065	TL 9078	TSL 9075	TSL 9088	
Hydraulics	pilot cor attachments	ntrol • Proportion • Paus multifunct • ng cylinder • Act	nal, load-independ ion Joystick for 1-le tuation of slewing	le-acting · Controdent control circuit dent control circuit ever cross-connec cylinder by turnin uxiliary control circ	t for quick-chang tion for lifting, tip ig-movement of t	e unit and ping, (telescopic) the Joystick	
Pump	ZRP	VP	ZRP	VP	ZRP	VP	
Pressure in bar	200	200	200	200	200	200	
Delivery rate in I/min	80	140	80	140	80	140	
Auxiliary control circuit (optional) I/min	80	100 alt. 140 Flo	80 ow rate, controlle	100 alt. 140 d by potentiomet	80 cer	100 alt. 140	

OPERATING DATA	SWING LOADERS		TELESCOPIC W	HEEL LOADERS	TELESCOPIC SWING LOADERS		
	SL 9075	SL 9088	TL 9065	TL 9078	TSL 9075	TSL 9088	
Service weight in kg	6890	7605	6495	7210	7490	7650	
Standard Bucket Volume m³	1	1.2	1	1	1	1	
Tipping load straight in kg	3990	4975	3750	4350	4096	4610	
Tipping load articulated in kg	3355	4180	3070	3520	3460	3865	
Payload, 80% PAL (level ground)	2120	2880	See Load diagram				
Payload, 60% PAL (uneven ground)	1590	2160	See Load diagram				
Payload 90° 80% PAL	1584	2120	See Load diagram				
Payload 90° 60% PAL	1188	1590	See Load diagram				

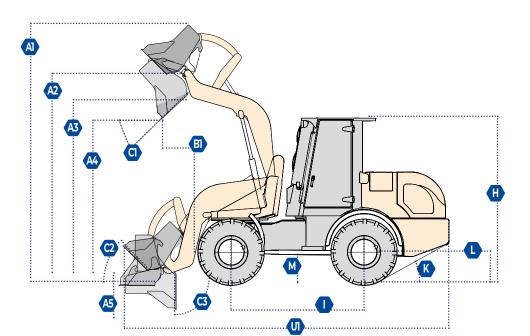
## **TECHNICAL DATA SL**

Description		SWING I		
	Dimension	SL 9075	SL 9088	Unit
Max. overall height	A1	4330	4330	mm
Max. height attachment pin	A2	3510	3510	mm
Max dump height over drop side	A3	3030	3030	mm
Dumping Height	A4	2750	2750	mm
Digging Depth	A5	60	60	mm
Min. height of bucket base 90°	A6	550	550	mm
Dumping reach, upper	B1	715	625	mm
Dumping reach, upper 90°	B2	320	255	mm
Dumping reach, max. 90°	В3	1170	1125	mm
Dumping angle	C1	43	43	0
Filling angle	C2	45	45	0
Tip back angle	C3	90	90	0
Max. stacking height	DI	3320	3320	mm
Stacking height at max. stacking reach	D2	1515	1515	mm
Tilting angle/pallet fork	F	13	13	0
Swinging angle	G	90	90	0
Cab height	Н	2750	2750	mm
Wheelbase	1	2145	2238	mm
Width over tires	J	1935	2065	mm
Slope angle	K	30	30	0
Static load radius	L	490	490	mm
Ground clearance	М	435	450	mm
Steering angle	N	40	40	0
Turning radius, inner	RI	1980	2135	mm
Turning radius, outer	R2	3980	4236	mm
Turning radius, outer, straight loading system	R3	4420	4745	mm
Total length	U1	5350	5500	mm
Total length/pallet fork	U2	6040	6210	mm

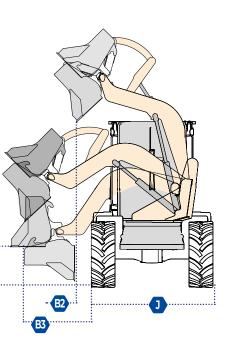


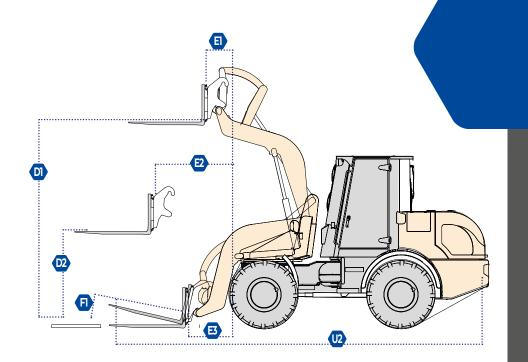






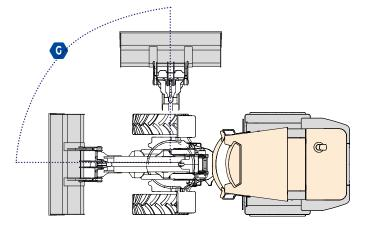


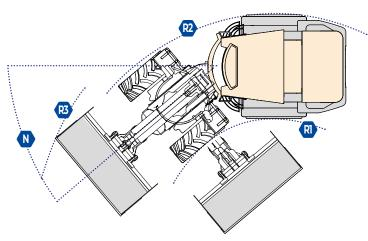


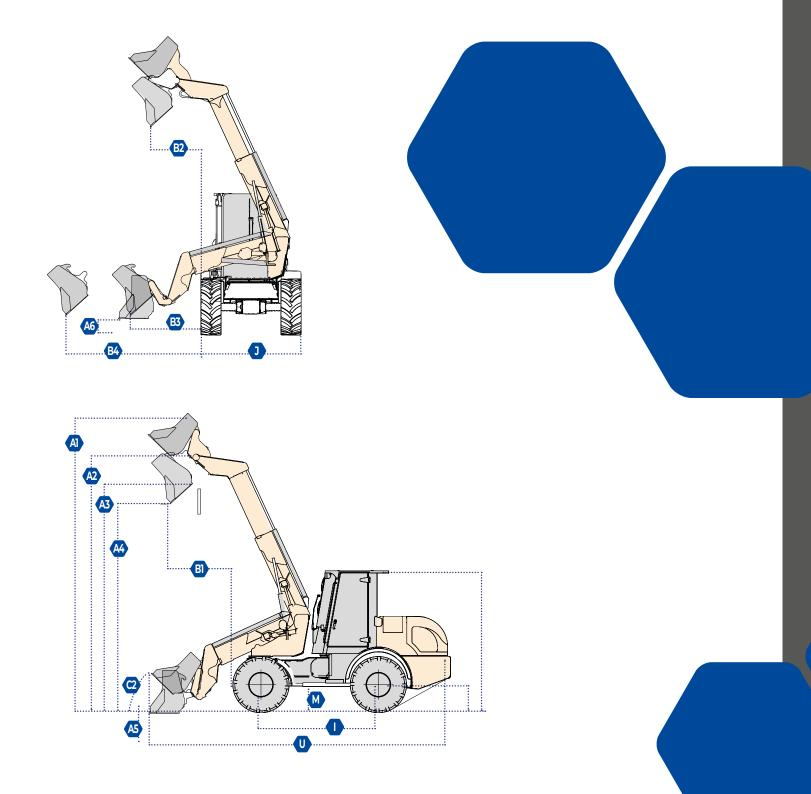


# **TECHNICAL DATA TL / TSL**

Description		TELESCOPIC V	VHEEL LOADERS	TELESCOPIC S	WING LOADERS	
	Dimension	TL 9065	TL 9078	TSL 9075	TSL 9088	Unit
Max. overall height	A1	5875	5875	5875	5875	mm
Max. height attachment pin	A2	5000	5000	5000	5000	mm
Max dump height over drop side	A3	4375	4375	4375	4375	mm
Dumping Height	A4	4080	4080	4080	4080	mm
Undermining depth	A5	80	80	80	80	mm
Min. height of bucket base 90°	A6	-	-	260	260	mm
Dumping reach, upper	B1	1250	1250	1250	1250	mm
Dumping reach, upper 90°	B2	-	-	1000	1000	mm
Dumping reach, min. 90°	В3	-	-	1400	1400	mm
Dumping reach, max. 90°	B4			2700	2700	mm
Dumping angle	C1	44	44	44	44	0
Filling angle	C2	44	44	44	44	0
Max. stacking height	DI	4830	4830	4830	4830	mm
Max. stacking height	D2	3660	3660	3660	3660	mm
Swinging angle	G	-	-	90	90	0
Cab height	Н	2750	2750	2750	2750	mm
Wheelbase	I	2330	2330	2330	2330	mm
Width over tires	J	2000	2000	2000	2000	mm
Slope angle	K	30	30	30	30	mm
Static load radius	L	490	490	490	490	mm
Ground clearance	М	440	440	440	440	mm
Steering angle	N	40	40	40	40	0
Turning radius, inner	R1	2160	2280	2160	2280	mm
Turning radius, outer	R2	4280	4370	4280	4370	mm
Turning radius, outer, straight loading system	R3	4730	4800	4730	4800	mm
Total length	U	5805	5940	5805	5940	mm
Centre of gravity	Х	500	500	500	500	mm





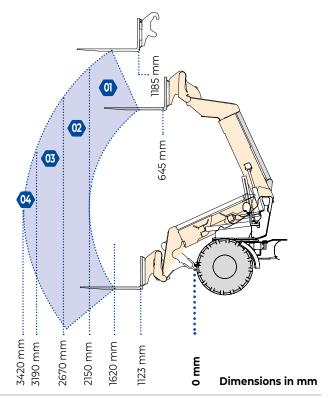




## **LOAD CAPACITY DIAGRAMS**

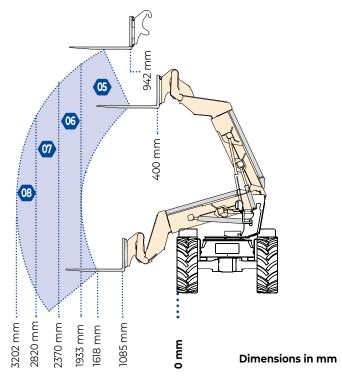
	STRAIGHT LOADING POSITION (TSL + TL) PAYLOAD EN-474-3 80 % IN KG							
	TSL 9	TSL 9075 TSL 9088		088	TL 90	065	TL 9078	
Range	Steering articulated	Steering straight	Steering articulated	Steering straight	Steering articulated	Steering straight	Steering articulated	Steering straight
01	2160	2400	2450	2450	1968	2400	2260	2450
02	1747	2098	1987	2398	1547	1972	1760	2253
03	1537	1846	1748	2110	1361	1734	1549	1982
04	1280	1560	1440	1760	1096	1464	1233	1652

Payloads in kg according to EN-474-3 80 %, load centre of gravity 500 mm to fork back



	LOADING POSITION 90° (TSL)								
	TSL 9	075	TSL 9088						
Range	Steering articulated	Steering straight	Steering articulated	Steering straight					
05	1280	1440	1320	1520					
06	933	1080	949	1167					
07	790	914	804	988					
80	600	720	600	800					

Payloads in kg according to EN-474-3 80 %, load centre of gravity 500 mm to fork back





#### STANDARD EQUIPMENT

- Comfortable ROPS/FOPS Cab
- Large cabin door on each side
- Stable and skid proof ladders
- 3-speed ventilator with pollen filter
- Large, folding exterior mirrors
- Adjustable steering column
- Parallel windscreen wipers with windscreen washer and intermittent setting at the front
- Tinted panoramic safety glazing
- Orthopaedic, fully adjustable driver's seat with lumbar support and lap belt
- Powerful heating and ventilation system
- Joystick with integrated swing function (for SL), direction of travel indicator and switch for auxiliary hydraulic control circuits
- Interior light, interior mirror, sun visor and stowage compartment
- Display with operating hours counter, fuel, diagnosis, tank, rpm, time, speedometer and temperature display for engine oil, hydraulic fluid and all warning lights

Switchable float position

 Auxiliary control circuit, freely adjustable by potentiometer

Crawling speed, adjustable by potentiometer



#### **ADDITIONAL OPTIONS (SELECTION)**

- Head restraint
- Armrest, left
- Auxiliary heater
- Seat heating
- Air-conditioning system
- Heatable exterior mirror
- Heatable rear window
- LED work lights
- Sliding windows, left and right
- Air-suspended comfort seat
- Cab preheater 220 V
- Radio with USB, Bluetooth, MP3 function, speaker and antenna
- Lifting arm damping
- Auxiliary control circuits, alternatives: 80 l/min; 100 l/min; 140 l/min
- Special paint finish
- Special hydraulic oils
- Special tyres
- Euro quick-change unit
- Cyclone pre-filter
- High-speed version (30 km/h, alternatively 40 km/h)
- Reversible fan (with TCD 3.6)
- Trailer hitches: tractor jaw, Rockinger jaw or ball head. Alternatively: adjustable hitch attachment with Rockinger jaw and ball head, incl. 13-pin socket
- 2-man platform operation with type-approved work platform
- Self-driving work platform on TSL T7 basis







# ...the people who care







Your local dealer:

**HERMANN PAUS MASCHINENFABRIK GMBH** 

Siemensstraße 1-9 D-48488 Emsbüren, Germany info@paus.de Phone: +49 5903 707-0 Fax: +49 5903 707-333

**FOLLOW US** 

**f 9 in 4** 

**WWW.PAUS.DE** 

Publication details © Copyright 2020, Hermann Paus Maschinenfabrik GmbH, Emsbüren, Germany. Any form of unauthorised use or reproduction of the content, in whole or in part is prohibited. Illustrations and photos may show features with optional equipment. The specifications printed here are without guarantee. The right is reserved to amend the technical data and the equipment without advance notice. Please contact Hermann Paus Maschinenfabrik GmbH for further information.

Simmler Vermietung Verkauf Reparatur Baumaschinen

Buechstr. 25, 8645 Jona 055 212 69 50 www.simmler.swiss